

## Research report

# The return on prevention: Calculating the costs and benefits of investments in occupational safety and health in companies

### Summary of results

Project of the
International Social Security Association (ISSA)
German Social Accident Insurance (DGUV)
German Social Accident Insurance Institution for
the Energy, Textile, Electrical and Media Products Sectors (BG ETEM)

**Dietmar Bräunig and Thomas Kohstall** Scientific supervisors

International Social Security Association, Geneva, 2011

#### The Project Team

Hans-Horst Konkolewsky (Secretary General of ISSA), Dr. Walter Eichendorf (Deputy Director General of DGUV), Olaf Petermann (Chairman of the Executive Management Board of BG ETEM), Prof. Dr. Dietmar Bräunig (Justus-Liebig-Universität Gießen), Dr. Thomas Kohstall (IAG of the DGUV), Jenny Hook (IAG of the DGUV), Guelcan Miyanyedi (BG ETEM), Joydeep Mukherjee (BG ETEM), Ilona Paletzek (BG ETEM), Verena Peters (BG ETEM), Dr. Klaus Renz (BG ETEM), Gabriele Sparing (BG ETEM), Bernd Treichel (ISSA), Dr. Annekatrin Wetzstein (IAG of the DGUV) together with all the coordinators and interviewers from the participating countries (Australia, Austria, Azerbaijan, Canada, Czech Republic, Germany, Hong Kong (China), Romania, Russian Federation, Singapore, Sweden, Switzerland, Turkey, United States, Viet Nam).

Publications of the International Social Security Association enjoy copyright. Nevertheless, short excerpts from them may be reproduced without authorization for non-profit purposes on condition that the source is indicated. For rights of reproduction or translation, application should be made to the International Social Security Association, ISSA Publications, Case postale 1, CH-1211 Geneva 22, Switzerland.

The designations employed herein, which are in conformity with United Nations practice, do not imply the expression of any opinion on the part of the ISSA concerning the legal status of any country, area or territory or of its authorities, or concerning the delimitation of its frontiers.

While care has been taken in the preparation and reproduction of the data published herein, the ISSA declines liability for any inaccuracy, omission or other error in the data, and, in general, for any financial or other loss or damage in any way resulting from the use of this publication.

The report is available in electronic format: www.issa.int

First published September 2011.

© International Social Security Association, 2011

### The return on prevention:

### Calculating the costs and benefits of investments in occupational safety and health in companies

Project of the

International Social Security Association (ISSA)

German Social Accident Insurance (DGUV)

German Social Accident Insurance Institution for the Energy, Textile, Electrical and Media Products Sectors (BG ETEM)

### I. Introduction and objective

Occupational safety and health (OSH) programmes benefit employees by preventing work accidents and occupational illnesses. Although essential to the social security of workers, even the best compensation and rehabilitation programmes cannot make up for the loss in quality of life that results from a work-related accident or illness. And over the long term, such programmes have to be financially sustainable. It is only on the strength of effective workplace prevention strategies – geared to reduce the frequency and severity of insured workplace risk events – that potential losses in quality of life can be minimized and the financial sustainability of workers' compensation and rehabilitation programmes be ensured.

An important question for companies is whether adopting a workplace prevention strategy is beneficial also at a microeconomic level. In this regard, in analysing the economic benefits of prevention measures, a distinction has to be made among the different types of effects of prevention measures: direct (i.e. prevention of accidents at work); indirect (i.e. improvement of public image); short-term (i.e. operating expenses for prevention measures); and long-term (i.e. sustainability of the benefits of prevention measures).

In 2010, the International Social Security Association (ISSA), the German Social Accident Insurance (DGUV), and the German Social Accident Insurance Institution for the Energy, Textile, Electrical and Media Products Sectors (BG ETEM) initiated an international study on "Calculating the international return on prevention for companies: Costs and benefits of investments in occupational safety and health".

The international study looked at the question of how occupational safety and health is beneficial to companies. Answering this core question required that conceptual consideration was given to the idea of prevention accounting. It also required the collection of qualitative and quantitative data regarding the success of prevention. This report summarizes the initial results of the study.

### II. Concept and method

The goal of prevention accounting is to calculate the microeconomic effects of occupational safety and health in terms of qualitative and quantitative metrics. The aim is to develop a cost-benefit analysis. An ordinal scale is suitable for qualitative observations. The monetary success of prevention can be expressed as the difference between the (monetary) benefits of prevention and the costs of prevention. The key performance indicator "Return on Prevention" (ROP) is an abstract representation of the potential economic success of occupational safety and health.

Prevention accounting is an economic model based on several assumptions, similar to social and ecological accounting. For example, prevention in the workplace is looked at as a whole, without taking

into consideration individual measures. Similarly, the effects of social and technical improvements as well as the built-in costs of safety associated with purchasing equipment are not taken into consideration.

The microeconomic effects of workplace prevention were obtained using standardized interviews. The interviews were conducted with experts (e.g. company owners, controllers, safety officers, works council members) in the selected companies. Where possible, the interviews were conducted in groups. Interviewees were asked to assess the costs and benefits of occupational safety and health based on their experience. Therefore, it was important that the companies involved in the interviews had experience with workplace prevention.

This approach carries risks. On the one hand, there is the risk that the selective sampling of companies already involved in prevention might result in their offering an above-average positive rating. On the other hand, companies with only minor involvement in prevention may not be in a position to make reliable assessments regarding the benefits of prevention. Specifically, because the potential benefits of prevention to these companies remains largely unrealized, their assessments might offer an even higher above-average rating.

Therefore, the results should not be over-interpreted on methodological and statistical grounds, as they are only assessments and estimates. Nevertheless, the findings are of value because those interviewed were experts within their company and the empirical studies were based on interviews representing an ambitious survey methodology.

The analysis of the data was carried out in a descriptive manner with the aim of creating a consolidated prevention balance sheet for the participating companies and inductively to identify significant correlations.

The participating countries were recommended to interview one company per one million employees, with a minimum of ten and a maximum of 40 companies surveyed. Interviews were conducted from mid-2010 to early 2011. German data was collected in 2007 and 2008 as part of the project "Prevention balance sheets from a theoretical and empirical point of view" (Bräunig / Mehnert, 2008). As the interview questions from this earlier project were the basis for the current project, it was possible to recode the German data. In total, 300 companies from 15 countries were involved in the interviews.

#### III. Selected results

The following results are based on the assessments offered by the interviewees. The descriptive analysis represents average considerations. The results are not representative for individual companies, but illustrate abstract statistical considerations.



Figure 1. Impact of occupational safety and health within selected areas

Given the positive selection of companies it is not surprising that, overall, the effects of occupational safety and health were given a positive rating. Therefore, what is more significant is the difference in the ratings. Prevention had a particularly strong impact in the traditional prevention areas of production, transport and warehousing (Figure 1).

The direct effects of prevention also dominated hazard reduction, increased awareness of hazards and reductions in dangerous behaviour and accidents. The most significant indirect effects were improvements in company image and company culture (Figure 2).



Figure 2. Effects of occupational safety and health within the company

Half of the interviewed companies expected that additional investments in occupational safety and health would decrease company costs over the long term (Figure 3).

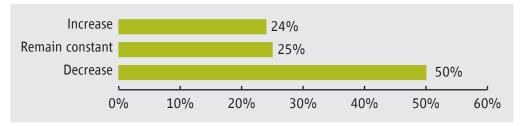
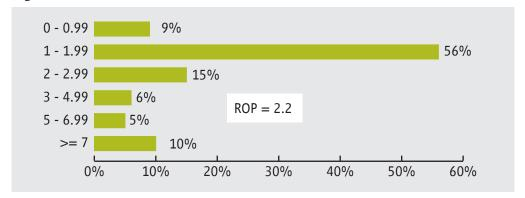


Figure 3. Additional investments in prevention work affecting company costs

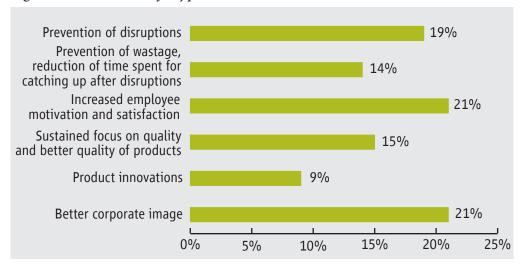
The bar graph below (Figure 4) shows how the responding companies rated Return on Prevention (ROP). Across all countries, the average ROP was 2.2. This was calculated using the truncated mean, i.e., 5 per cent of the upper and lower percentile were excluded in order to improve statistical reliability.

Figure 4. Return on Prevention



The graph below (Figure 5) shows how the benefits of occupational safety and health were rated. The areas rated by companies as having particular relevance were increases in employee motivation and satisfaction and improvements in company image. The proportional distribution resulted from the relevant types of benefits that were identified in the interviews.

Figure 5. Relevant benefit types



The prevention balance sheet (Table 1) compares the costs of prevention with the (monetary) benefits of prevention. The bottom line shows prevention success. The monetary value of the benefits can only be calculated indirectly. In the first stage, the overall monetary benefit as a product of the overall costs and return on prevention (ROP) is determined. Then a percentaged distribution of the overall benefit is applied to the individual types of benefits according to their relevance (see Figure 5).

An additional multivariate analysis revealed correlations, including the following significant findings:

- Companies in Asia tended to rate the impact and effects of occupational safety and health in the workplace and on the company higher than companies in Europe and North America. This also applies to how they rated practising occupational safety and health.
- Larger companies tended to rate the impact and effects of occupational safety and health in the workplace and on the company higher than smaller companies.

Table 1. Prevention costs and benefits for companies

Prevention costs (for companies) Value in EUR Per employee per year		Prevention benefits (for companies) Value in EUR Per employee per year	
Personal protective equipment	168	Cost savings through prevention of disruptions	566
Guidance on safety technology and company medical support	278	Cost savings through prevention of wastage and reduction of time spent for catching up after disruptions	414
Specific prevention training measures	141	Added value generated by increased employee motivation and satisfaction	632
Preventive medical check-ups	58	Added value generated by sustained focus on quality and better quality of products	441
Organizational costs	293	Added value generated by product innovations	254
Investment costs	274	Added value generated by better corporate image	632
Start-up costs	123		
Total costs	1,334	Total benefits	2,940
Cos	t-benefit r	atio: 1: 2.2	

- There was a positive correlation between how the impact and effects of occupational safety and health in the workplace and on the company were rated and the efficiency of the labour market.
- Companies in Asia tended to report increasing or decreasing company costs associated with additional investment in occupational safety and health, whereas companies in Europe and North America reported that costs would remain the same or decrease.

### IV. Key conclusions

Prevention accounting seeks to calculate on the basis of interviews and estimations whether the effort required to ensure occupational safety and health offers a meaningful level of return in microeconomic terms (Return on Prevention).

The study finds that there are benefits resulting from investment in occupational safety and health in microeconomic terms, with the results offering a Return on Prevention ratio of 2.2. In practice, this means that for every 1 EUR (or any other currency) per employee per year invested by companies in workplace prevention, companies can expect a potential economic return of 2.20 EUR (or any other currency).

The study's results therefore support the microeconomic case for companies to invest in prevention.

Occupational safety and health is a statutory obligation for employers that is beneficial to employees, but it is equally a factor for business success. On the evidence of this study's findings, and given the heightened global attention being given to issues of occupational safety and health, this message deserves to be promoted more vigorously at the national and international level.

Promoting and developing social security worldwide
Promouvoir et développer la sécurité sociale à travers le monde
Promover y desarrollar la seguridad social en el mundo
Soziale Sicherheit weltweit fördern und entwickeln
Развиваем и поддерживаем социальное обеспечение во всем мире

دعم و تطوير الضمان الإجتماعي عبر العالم 促进和发展全球社会保障